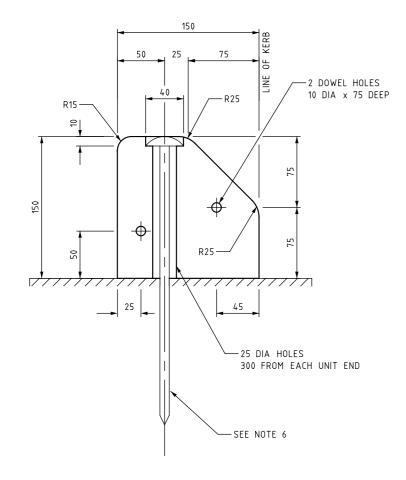
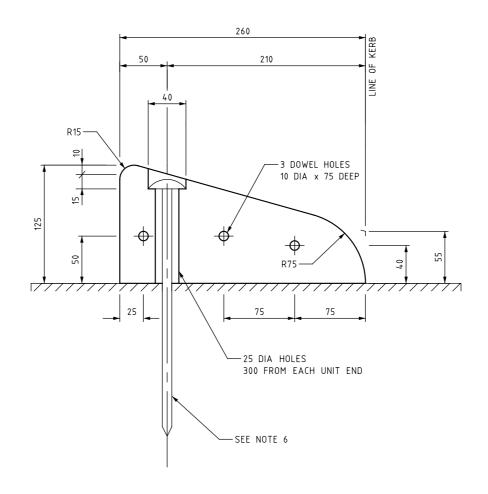
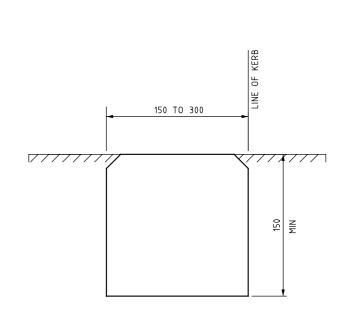
AMENDMENT ISSUE APP'D DATE







B TYPE SPIKED BARRIER KERB FOR TEMPORARY WORKS

SM TYPE SPIKED SEMI-MOUNTABLE KERB FOR TEMPORARY WORKS

EDGE STRIP

1. DIMENSIONS ARE IN MILLIMETRES

2. CHAMFERS ARE 15x15 UNLESS SHOWN OTHERWISE

3. CONCRETE SHALL BE NORMAL-CLASS N25 STANDARD STRENGTH GRADE COMPLYING WITH THE REQUIREMENTS OF AS 1379
4. PRE-CAST UNITS SHALL HAVE WEIGHT IMPRINTS FOR OH&S MANUAL HANDLING PURPOSES. THE LETTERING SHALL BE 25mm MIN

5. PRE-CAST UNITS ARE TO HAVE LIFTING HOLES AS PER THE REQUIREMENTS OF AS 3996

6. POINTED STEEL SPIKE 15 DIA x 300 LONG (DRILL PAVEMENT BEFORE DRIVING SPIKE)

7. PRE-CAST UNITS SHALL BE CAST IN 1000 OR 1800 LENGTHS

REFERENCES AND NOTES:

AS 1379 SPECIFICATION AND SUPPLY OF CONCRETE

AS 2876 CONCRETE KERBS AND CHANNELS (GUTTERS) MANUALLY OR MACHINE PLACED

AS 3600 CONCRETE STRUCTURES

AS 3996 ACCESS COVERS AND GRATES

VR SPECIFICATIONS 703 GENERAL CONCRETE PAVING

TECHNICAL CONSULTING 3 PROSPECT HILL ROAD CAMBERWELL VICTORIA 3124 PHONE (03) 9811 8355 FAX (03) 9811 8329



KERBS SD2100

CONCRETE SPIKED KERB AND EDGE STRIP

80 APPROVED 40 DANIEL CASSAR (PRDE) 13-8-12

SD2100